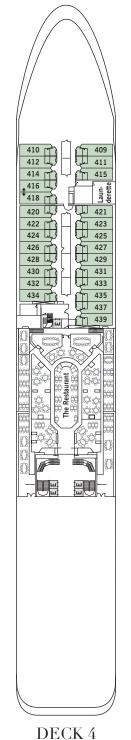
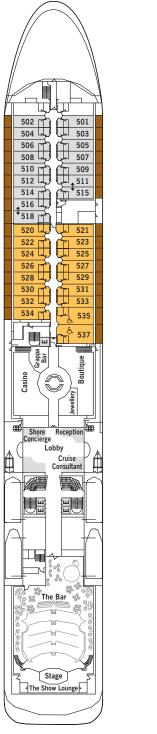
## SILVER WHISPER – Deck Plans

Effective from December 20, 2018

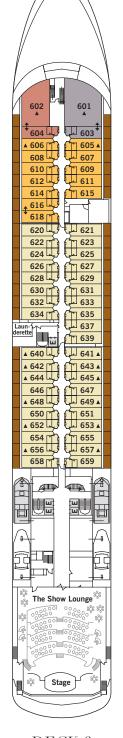


The Restaurant

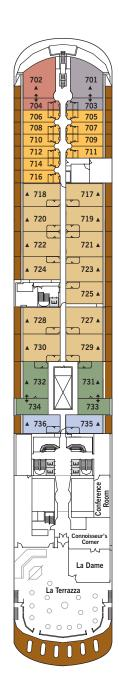


DECK 5

Casino Grappa Bar The Bar Boutique Reception/Guest Relations Shore Concierge Cruise Consultant The Show Lounge

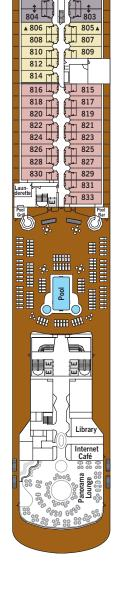


DECK 6 The Show Lounge



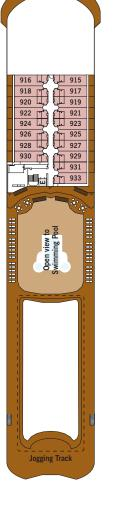
DECK 7

La Terrazza La Dame The Connoisseur's Corner Conference/Card Room



DECK 8

Pool Pool Bar The Pool Grill Library Internet Café The Panorama Lounge



DECK 9

Jogging Track

DECK 10

Fitness Centre Zagara Spa Beauty Salon Tor's Observation Lounge



#### **SUITE CATEGORIES**

Owner's Su	ite	9														
Grand Suite																
Royal Suite																
Silver Suite																
Medallion S																
Veranda 4.																
Veranda 3.																
Veranda 2.																
Veranda 1.																
Vista Suite																
Vista Juite	•	•	•	•	•	•	•	•	•	•	•	•	•	•	•	. •

## **SPECIFICATIONS**

Crew
Officers European
Guests
Tonnage 28,258
Length 610 Feet/186 Metres
Width 81.8 Feet/24.9 Metres
Speed 18.5 Knots
Passenger Decks
3rd Guest Capacity
Connecting Suites
416/418, 511/515, 516/518, 616/618,
731/733, 732/734
Handicap Suites
333,337
Built
Registry Bahamas

Suite diagrams shown are for illustration purposes only and may vary from actual square footage. Please refer to suite specifications for square footage.

# SILVER WHISPER – Suite Diagrams





### OWNER'S SUITE

Available as a one-bedroom configuration or as two-bedrooms (as illustrated) by adjoining with a Vista Suite.

ONE BEDROOM: 919 SQ. FT. / 85 M<sup>2</sup>
INCLUDING VERANDA (220 SQ. FT. / 20 M<sup>2</sup>);

TWO BEDROOM: 1,264 SQ. FT. / 117 M<sup>2</sup> INCLUDING VERANDA (220 SQ. FT. / 20 M<sup>2</sup>)

- Large teak veranda with patio furniture and floor-to-ceiling glass doors; bedroom two has additional large picture window
- Living room with sitting area; bedroom two has additional sitting area
- Separate dining area and bar
- Twin beds or queen-sized bed; bedroom two has additional twin beds or queen-sized bed
- Marbled bathroom with double vanity, separate shower and full-sized whirlpool tub, plus a powder room; bedroom two has additional marbled bathroom with full-sized bath
- Walk-in wardrobe(s) with personal safe
- Vanity table(s) with hair dryer
- Writing desk(s)
- Flat-screen television(s) with Interactive Media Library
- Bose® audio system
- Illy® espresso machine
- Unlimited Premium Wifi





#### GRAND SUITE

Available as a one-bedroom configuration or as two-bedrooms (as illustrated) by adjoining with a Veranda Suite.

ONE BEDROOM: 941–1,090 SQ. FT. / 87–101 M<sup>2</sup>
INCLUDING VERANDA (103–116 SQ. FT. / 10–11 M<sup>2</sup>);
TWO BEDROOM: 1,286-1,435 SQ. FT. / 119–133 M<sup>2</sup>

INCLUDING VERANDA (163-176 SQ. FT. / 16-17 M2)

- Large teak veranda with patio furniture and floor-to-ceiling glass doors; bedroom two has additional veranda
- Living room with sitting area; bedroom two has additional sitting area
- Separate dining area and bar
- Twin beds or queen-sized bed; bedroom two has additional twin beds or queen-sized bed
- Marbled bathroom with double vanity, separate shower and full-sized whirlpool tub, plus a powder room; bedroom two has additional marbled bathroom with full-sized bath
- Walk-in wardrobe(s) with personal safe
- Vanity table(s) with hair dryer
- Writing desk(s)
- Flat-screen television(s) with Interactive Media Library
- Bose® audio system
- Illy® espresso machine
- Unlimited Premium Wifi



#### ROYAL SUITE

Available as a one-bedroom configuration or as two-bedrooms (as illustrated) by adjoining with a Veranda Suite.

ONE BEDROOM: 967–1,007 SQ. FT. / 90–94 M<sup>2</sup> IN-CLUDING VERANDA (110–116 SQ. FT. / 10–11 M<sup>2</sup>);

TWO BEDROOM: 1,312–1,352 SQ. FT. / 122–126 M<sup>2</sup> INCLUDING VERANDA (170–176 SQ. FT. / 16–17 M<sup>2</sup>)

- Large teak veranda with patio furniture and floor-to-ceiling glass doors; bedroom two has additional veranda
- Living room with sitting area; bedroom two has additional sitting area
- $\bullet$  Separate dining area and bar
- Twin beds or queen-sized bed; bedroom two has additional twin beds or queen-sized bed
- Marbled bathroom with double vanity, separate shower and full-sized whirlpool tub, plus a powder room; bedroom two has additional marbled bathroom with full-sized bath
- Walk-in wardrobe(s) with personal safe
- Vanity table(s) with hair dryer
- Writing desk(s)
- Flat-screen television(s) with Interactive Media Library
- Bose® audio system
- Illy® espresso machine
- Unlimited Premium Wifi



• Butler service

• Refrigerator and bar setup

stocked with your preferences

### SILVER SUITE

All suites feature:

Silver Suites accommodate three guests.

653-701 SQ. FT. / 61-65 M<sup>2</sup>
INCLUDING VERANDA (110-123 SQ. FT. / 10-11 M<sup>2</sup>)

- Teak veranda with patio furniture and floor-to-ceiling glass doors
- Living room (with convertible sofa to accommodate an additional guest)
- Sitting area
- Separate dining area
- Twin beds or queen-sized bed
- Marbled bathroom with double vanity, separate shower and full-sized whirlpool tub
- Walk-in wardrobe with personal safe
- Vanity table with hair dryer
- Writing desk
- Flat-screen television(s) with Interactive Media Library
- Bang & Olufsen® audio system
- Unlimited Premium Wifi



• BVLGARI® bath amenities,

plus a choice of other

• Pratesi® fine bed linens

European brands

## MEDALLION SUITE

Medallion Suites accommodate three guests.

521 SQ. FT. / 49 M<sup>2</sup>
INCLUDING VERANDA (81 SQ. FT. / 8 M<sup>2</sup>)

- Teak veranda with patio furniture and floor-to-ceiling glass doors
- Living room with sitting and dining area
- Twin beds or queen-sized bed
- Marbled bathroom with double vanity, separate shower and full-sized whirlpool tub
- Walk-in wardrobe with personal safe
- Vanity table with hair dryer
- Writing desk
- Flat-screen television with Interactive Media Library
- Unlimited Premium Wifi

offer preferred central location with identical accommodations to Veranda 1 and Veranda 2

VERANDA 1 - 4

Veranda Suites 605, 606, 640-645, 648,

649, 652, 653, 656 and 657 accommodate

three guests. Veranda 3 and Veranda 4

345 SQ. FT. / 32 M<sup>2</sup>
INCLUDING VERANDA (60 SQ. FT. / 6 M<sup>2</sup>)

• Plush bathrobe and slippers

Personalised stationery

• Umbrella

- Teak veranda with patio furniture and floor-to-ceiling glass doors
- Sitting area
- Twin beds or queen-sized bed
- Marbled bathroom with double vanity, full-sized bath, separate shower
- Walk-in wardrobe with personal safe
- Vanity table with hair dryer
- Writing desk
- Flat-screen television with Interactive Media Library
- Unlimited Standard Wifi

VISTA SUITE

• Complimentary Wifi for

• Direct-dial telephone(s)

all suites

287 SQ. FT. / 27 M<sup>2</sup>

- Large picture window providing panoramic ocean views (Vista Suite)
- Sitting area
- $\bullet$  Twin beds or queen-sized bed
- Marbled bathroom with double vanity, full-sized bath, separate shower
- Walk-in wardrobe with personal safe
- Vanity table with hair dryer
- Writing desk
- Flat-screen television with Interactive Media Library
- Unlimited Standard Wifi











