
SILVER SPIRIT – Deck Plans



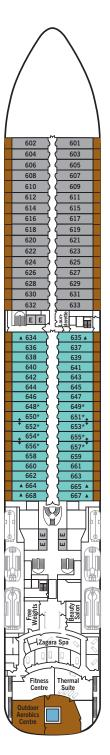
DECK 4

Indochine Atlantide Seishin La Dame



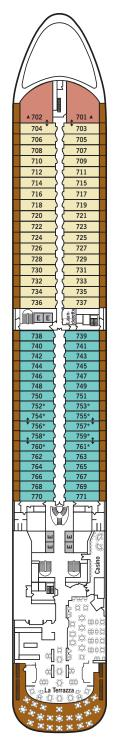
DECK 5

Reception/ **Guest Relations** Shore Concierge Dolce Vita Venetian Lounge Conference Room Cruise Consultant



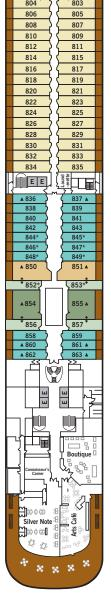
DECK 6

Zagara Spa Beauty Salon Fitness Centre



DECK 7 La Terrazza

Casino



DECK 8

The Connoisseur's Corner Boutique Arts Café Silver Note

DECK 9

Pool Whirlpools Pool Bar & Grill The Grill Card Room Panorama Lounge

Card Room

903 ▲

905 ▲

907

911

915

917

919

921

923

925

927

929

931

933

908

910

912

914

916

918

920

922

924

926

928

930

932

EE sand

DECK 10

Jogging Track Spaccanapoli

1001▲

1003 ▲

1005 ▲

1007 ▲

1009 🛦

1011 🛦

1015▲

▲1004

▲1006

▲ 1008

▲1010

▲1012

EE

▲1014

SUITE CATEGORIES

calculate fulnish fulnish (a)

1103 ▲

1105 ▲

1107 ▲

^J 1109 ▲

1111 🛦

1115 ▲

1117 ▲

DECK 11

Tor's Observation

Library

▲1108

▲1110

▲1112

▲1114

EE

▲ 1116

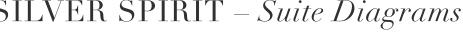


SPECIFICATIONS

Crew
Officers
Guests 608
Tonnage
Length 691 Feet/210.7 Metres
Width
Speed 19.5 Knots
Passenger Decks 8
3rd Guest Capacity ▲
Large Walk-in rain shower
Connecting Suites
Wheelchair Accessible Suites
530, 531, 532, 533
Built
Refurbished 2018
Registry Bahamas

Suite diagrams shown are for illustration purposes only and may vary from actual square footage. Please refer to suite specifications for square footage.

SILVER SPIRIT – Suite Diagrams





OWNER'S SUITE

Available as a one-bedroom configuration or as a two-bedroom by adjoining with a Panorama suite (as illustrated)

1 BEDROOM: 1,292 SO, FT, / 120 M INCLUDING VERANDA (190 SQ. FT. / 18 M²)

2 BEDROOM: 1,668 SQ. FT. / 150 M2 INCLUDING VERANDA (190 SQ. FT. / 18 M²)

- Large teak veranda with patio furniture and floor-to-ceiling glass doors; bedroom two has additional large picture window
- Living room with sitting area; bedroom two has additional sitting area
- Separate dining area
- Twin beds or king-sized bed; bedroom two has additional twin beds or queensized bed
- Marbled bathroom with double vanity, separate shower and full-sized bath, plus a powder room; bedroom two has additional marbled bathroom with shower
- Savoir® Beds mattresses and a choice of pillows
- Walk-in wardrobe(s) with personal safe
- Vanity table(s)
- Writing desk(s)
- One 55" / 140 cm and one 42" / 106 cm flat-screen HD TV in main suite, in bedroom two





GRAND SUITE

Available as a one-bedroom configuration or as two bedrooms by adjoining with a Veranda Suite (as illustrated).

BEDROOM: 1,425 - 1,532 SQ. FT. / 132-142 M² INCLUDING VERANDA (560-667 SQ. FT. / 52 -62 M2);

2 BEDROOM: 1,772-1,879 SQ. FT./165-174 M² INCLUDING VERANDA (595-702 SQ. FT. / 55-65 M2)

- Two teak verandas with patio furniture and floor-to-ceiling glass doors; bedroom two has additional veranda
- Living room with convertible sofa to accommodate an additional quest
- Sitting area; bedroom two has additional sitting area
- Separate dining area
- Twin beds or king-sized bed; bedroom two has additional twin beds or queensized bed
- Marbled bathroom with double vanity, separate shower and full-sized bath, plus a powder room; bedroom two has additional marbled bathroom with fullsized bath
- Savoir® Beds mattresses and a choice of pillows
- Walk-in wardrobe(s) with personal safe
- Vanity table(s)
- Writing desk(s)



ROYAL SUITE

Available as a one-bedroom configuration or as a two-bedroom by adjoining with a Veranda suite (as illustrated)

1 BEDROOM: 990 SQ. FT. / 92 M2 INCLUDING VERANDA (129 SQ. FT. / 12 M2) 2 BEDROOM: 1.366 SO. FT. /127 M2

INCLUDING VERANDA (194 SQ. FT. / 18 M2)

- Large teak veranda with patio furniture and floor-to-ceiling glass doors; bedroom two has additional veranda
- Living room with convertible sofa to accommodate an additional quest
- Sitting area; bedroom two has additional sitting area
- Separate dining area
- Twin beds or king-sized bed; bedroom two has additional twin beds or queen-
- · Marbled bathroom with double vanity, separate shower and full-sized bath, plus a powder room; bedroom two has additional marbled bathroom withfull-sized bath
- Savoir® Beds mattresses and a choice of pillows
- Walk-in wardrobe(s) with personal safe
- Vanity table(s)
- Writing desk(s)
- One 55" / 140 cm and one 42" / 106 cm flat-screen HD TVs in main suite
- Bose® Sound Touch 30 with Bluetooth connectivity
- Illy® espresso machine
- Unlimited Premium Wifi



• Butler service

• Refrigerator and bar setup

• Plush Etro® bathrobes

stocked with your preferences

SILVER SUITE

All suites feature:

Available as a one-bedroom configuration or as a two-bedroom by adjoining with a Panorama suite.

ONE BEDROOM: 746 SQ FT / 69 M² INCLUDING VERANDA (129 SQ FT / 12 M2)

TWO BEDROOM: 1366 SQ FT / 127 M2 INCLUDING VERANDA (194 SQ FT / 18 M²)

- Teak veranda with patio furniture and floor-to-ceiling glass doors
- Living room with convertible sofa to accommodate an additional quest
- Sitting area
- Separate dining area
- Twin beds or king-sized bed
- Marbled bathroom with double vanity. full-sized bath, separate shower; bedroom two has additional marbled bathroom with full-sized bath
- A choice of pillows
- Walk-in wardrobe with personal safe
- Vanity table
- Writing desk
- One 55" / 140 cm and one 42" / 106 cm flat-screen HD TVs in main suite
- Unlimited Premium Wifi



• BVLGARI® bath amenities, plus a

• Complimentary Wifi for

choice of other European brands

DELUXE VERANDA SUITE SUPERIOR VERANDA SUITE

Some Veranda Suites accommodate three guests. Deluxe Verandas offer preferred central location with identical accommodations to Classic and Superior Verandas.

CLASSIC VERANDA SUITE

376 SQ FT / 35 M² INCLUDING VERANDA (64 SQ FT / 6 M²)

- Teak veranda with patio furniture and floor-to-ceiling glass doors
- Sitting area
- Twin beds or queen-sized bed
- Marbled bathroom with vanity, full-sized bath, separate shower
- Walk-in rain shower (no full-sized bath) from suite number 648 to 657, from 752 to 761 and from 844 to 849*
- A choice of pillows
- Walk-in wardrobe with personal safe
- Writing desk
- One 42" / 106 cm flat-screen HD TVs
- Unlimited Standard Wifi

• Pratesi® fine bed linens • Hair dryer

- Personalised stationery
- Umbrella
- Wall mounted USB-C mobile device chargers
- Direct-dial telephone(s)
- iHome Radio / Alarm charging station (with USB cable or Qi wireless charging), NFC Bluetooth connectivity
- Interactive Media Library



PANORAMA SUITE

Available as a one bedroom configuration.

334 SQ FT / 31 M²

- Sitting area
- Twin beds or queen-sized bed
- Marbled bathroom with vanity, full-sized bath, separate showe
- Walk-in rain shower (no full-sized bath) from suite number 852 to 853*
- A choice of pillows
- Walk-in wardrobe with personal safe
- Writing desk
- One 42" / 106 cm flat-screen HD TVs
- Unlimited Standard Wifi



VISTA SUITE

312 SQ FT / 29 M²

- Sitting area
- Twin beds or queen-sized bed
- Marbled bathroom with vanity, full-sized bath, separate shower
- A choice of pillows
- Walk-in wardrobe with personal safe
- Writing desk
- One 46" / 117 cm flat-screen HD TVs
- Unlimited Standard Wifi

Images are intended as a general reference. Features, materials, finishes and layout may be different than shown.

















